



www.elzinc.es




Tiles

Made of elZinc[®] zinc-titanium (EN988 standard), they lend themselves to many styles of architecture, harmonising perfectly with the surrounding materials.

Whether for new-build or refurbishment projects, the elZinc range of five distinct tile designs are a great solution for wall cladding and for weathering roofs pitched over either 25° or 45°, depending on the designs chosen.

In addition to their ecological and aesthetic qualities, elZinc® tiles are:

- Easy to install.
- Suitable for most projects.
- Highly corrosion resistant.
- Virtually maintenance free.




Square tile

elZinc®'s square tile with polystyrene backing is notable for its ease of installation. Its clean design gives the cladding an elegantly neat appearance.



- Elements number/m2: 9.
- Approx. weight/m2 (in 0,7 mm): 7,3 kg/m2
- Dimensions: 400 x 400mm (parallel edges) 512mm x 555mm (height x width).
- Piece nº/box: 24
- Pitches : ≥25°
- Geometry: flat




Rhomboid tile

The elZinc® rhomboid tile gives a stylised look to roofs and façades. The sleek interlocking tile highlights verticality, and is suited to both modern and traditional architecture.




- Elements number/m2: 14.
- Approx. weight/m2 (in 0,7 mm): 7,8 kg/m2
- Dimensions: 560mm x 280mm.
- Pieces number/box: 35.
- **Pitches** : ≥25°
- Geometry: flat and slightly curved



Diamond Tile

The diamond tile elZinc® offers the architect a modern and attractive option. A larger format tile suitable for a wide range of applications.



- Elements number/m2: 9,12
- Approx. weight/m2 (in 0,7 mm): 7,2 kg/m2
- Dimensions: 611mm x 415 mm
- Pieces number/box: 20
- **Pitches:** ≥25°
- Geometry: flat and slightly curved



Pointed fish scale tile

This elZinc[®] tile brings to mind images of baroque architecture. It provides, in its simplicity, a discreet, traditional feel to the building.



- Elements number/m2: 72
- Approx. weight/m2 (in 0,7 mm): 10,9 kg
- Dimensions: 240mm x 142mm
- Pieces number/box: 144
- **Pitches** : ≥45°
- Geometry: flat and slightly curved



Rounded fish scale tile

A new twist on a classic model. elZinc's® rounded fish scale tile is inspired by a shape commonly used in classical European architecture.



- Elements number/m2: 41
- Approx. weight/m2 (in 0,7 mm): 7,4 kg/m2
- Dimensions: height 280mm x width 200mm
- Pieces number/box: 104
- **Pitches** : ≥45°
- Geometry: flat and slightly curved

elZinc® Tiles

Our five types of tiles are available in every elZinc® surface finish.

- elZinc Graphite[®]
- elZinc Slate®
- elZinc Natural
- elZinc Crystal®
- elZinc Oliva®
- elZinc Lava®
- elZinc Rainbow[®] Red
- elZinc Rainbow[®] Green
- elZinc Rainbow[®] Ebony
- elZinc Rainbow[®] Brown
- elZinc Rainbow[®] Blue
- elZinc Rainbow[®] Gold

FACTORY AND HEAD OFFICE ASTURIANA DE LAMINADOS, S.A Pol. Ind. de Villallana, Parcela 1 33695 Pola de Lena – Spain

T (0034) 98 567 60 00 / 98 410 60 00 F (0034) 98 549 32 02 / 98 569 20 00 elzinc@aslazinc.com

www.elzinc.es